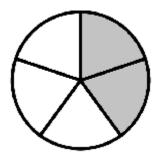
Fractions

Directions:

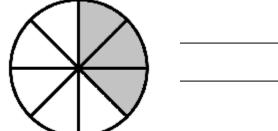
Write the fraction that the picture represents in both $\it fraction form$ ($\it 1/2$) as well as word form (one half).

Example:

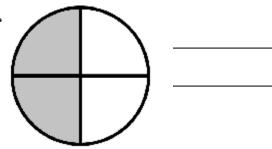


two fifths

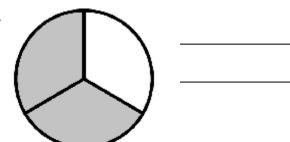
1.



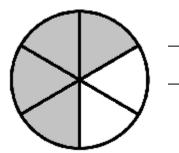
2.

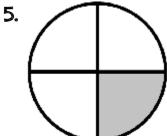


3.



4.





6.

